





Christopher M. Zahn, MD, FACOG Vice President, Practice Activities

September 2017

#### Dear Colleague:

The American College of Obstetricians and Gynecologists (ACOG) has published its updated Committee Opinion, Update on Immunization and Pregnancy: Tetanus, Diphtheria, and Pertussis Vaccination. This Committee Opinion emphasizes a recent change in the recommendations for the timing of Tdap vaccination during pregnancy. Pregnant women should now receive the Tdap vaccine during every pregnancy as early in the 27–36-weeks-ofgestation window as possible to maximize antibody transfer to the fetus. Both ACOG and the Centers for Disease Control and Prevention (CDC) support this recommendation. As a trusted women's health care provider, you are in a critical position to recommend and offer the Tdap vaccine to your pregnant patients during every pregnancy.

This Committee Opinion also highlights recent safety and efficacy data supporting the recommendation to vaccinate pregnant women. I urge you to strongly recommend the Tdap vaccine to all your pregnant patients. Many obstetric care providers have found that incorporating Tdap vaccination into routine care, such as the third-trimester glucose screening visit, is an effective strategy. If your patient does not accept your recommendation initially, continue to offer her the Tdap vaccine at subsequent office visits, because the Tdap vaccine may be safely given at any time during pregnancy. If the Tdap vaccine is not offered in your practice, have a referral plan in place and be sure to follow up with your patients for documentation of their vaccines. See ACOG's Immunization for Women website, www. immunization forwomen.org, for specific details. This website is public and open to ACOG members, nonmembers, and patients.

The enclosed patient education tear pad has been revised with the latest Tdap recommendations and is intended to help you and your team communicate with pregnant women about the importance of receiving a Tdap vaccine during each pregnancy. If your patient has questions about receiving the Tdap vaccine, please give her a sheet from the Frequently Asked Questions for Pregnant Women Concerning Tdap Vaccination tear pad. Additional resources, including Provider FAQs and coding information, are available for you and your staff on ACOG's Immunization for Women website.

ACOG encourages you to lead by example. Educate your peers and your team about the importance of Tdap vaccination during pregnancy. For up-to-date information on Tdap, please continue to visit ACOG's Immunization for Women website, www.immunizationforwomen.org. This website is also a great resource for patients.

We hope the enclosed materials are helpful to you, your practice team, and your patients. If you have questions or would like additional materials, please contact us at 202-863-2489 or immunization@acog.org.

Sincerely,

Christopher M. Zahn, MD, FACOG

Vice President, Practice Activities

Laura E. Riley

Haura Belgion

Chair, ACOG Zika Virus Expert Work Group

This project was originally made possible by cooperative agreement number 6 NU38OT00016-04-02 from the Centers for Disease Control and Preven-tion (CDC) and the Association of State and Territorial Health Officials (ASTHO). Its contents are solely the responsibility of ACOG and do not necessarily represent the official views of CDC or ASTHO. The American College of Obstetricians and Gynecologists reviews its publications regularly and has updated the contents within this toolkit to reflect newly published ACOG recommendations.



### **ACOG COMMITTEE OPINION**

Number 718 • September 2017

(Replaces Committee Opinion Number 566, June 2013)

### Committee on Obstetric Practice Immunization and Emerging Infections Expert Work Group

This Committee Opinion was developed by the Immunization and Emerging Infections Expert Work Group and the Committee on Obstetric Practice, with the assistance of Richard Beigi, MD.

# Update on Immunization and Pregnancy: Tetanus, Diphtheria, and Pertussis Vaccination

ABSTRACT: The overwhelming majority of morbidity and mortality attributable to pertussis infection occurs in infants who are 3 months and younger. Infants do not begin their own vaccine series against pertussis until approximately 2 months of age. This leaves a window of significant vulnerability for newborns, many of whom contract serious pertussis infections from family members and caregivers, especially their mothers, or older siblings, or both. In 2013, the Advisory Committee on Immunization Practices published its updated recommendation that a dose of tetanus toxoid, reduced diphtheria toxoid, and acellular pertussis (Tdap) should be administered during each pregnancy, irrespective of the prior history of receiving Tdap. The recommended timing for maternal Tdap vaccination is between 27 weeks and 36 weeks of gestation. To maximize the maternal antibody response and passive antibody transfer and levels in the newborn, vaccination as early as possible in the 27-36-weeks-ofgestation window is recommended. However, the Tdap vaccine may be safely given at any time during pregnancy if needed for wound management, pertussis outbreaks, or other extenuating circumstances. There is no evidence of adverse fetal effects from vaccinating pregnant women with an inactivated virus or bacterial vaccine or toxoid, and a growing body of robust data demonstrate safety of such use. Adolescent and adult family members and caregivers who previously have not received the Tdap vaccine and who have or anticipate having close contact with an infant younger than 12 months should receive a single dose of Tdap to protect against pertussis. Given the rapid evolution of data surrounding this topic, immunization guidelines are likely to change over time, and the American College of Obstetricians and Gynecologists will continue to issue updates accordingly.

#### Recommendations

The American College of Obstetricians and Gynecologists (ACOG) makes the following recommendations:

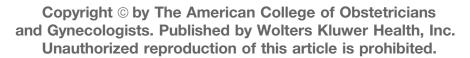
- Obstetric care providers should administer the tetanus toxoid, reduced diphtheria toxoid, and acellular pertussis (Tdap) vaccine to all pregnant patients during each pregnancy, as early in the 27–36-weeks-of-gestation window as possible.
- Pregnant women should be counseled that the administration of the Tdap vaccine during each pregnancy is safe and important to make sure that each newborn receives the highest possible protection against pertussis at birth.
- Obstetrician-gynecologists are encouraged to stock and administer the Tdap vaccine in their offices.

- Partners, family members, and infant caregivers should be offered the Tdap vaccine if they have not previously been vaccinated. Ideally, all family members should be vaccinated at least 2 weeks before coming in contact with the newborn.
- If not administered during pregnancy, the Tdap vaccine should be given immediately postpartum if the woman has never received a prior dose of Tdap as an adolescent, adult, or during a previous pregnancy.
- There are certain circumstances in which it is appropriate to administer the Tdap vaccine outside of the 27–36-weeks-of-gestation window. For example, in cases of wound management, a pertussis outbreak, or other extenuating circumstances, the need for protection from infection supercedes the benefit of

VOL. 130, NO. 3, SEPTEMBER 2017

**OBSTETRICS & GYNECOLOGY** 

e153





- administering the vaccine during the 27–36-weeks-of-gestation window.
- If a pregnant woman is vaccinated early in her pregnancy (ie, before 27–36 weeks of gestation), she does not need to be vaccinated again during 27–36 weeks of gestation.

The overwhelming majority of morbidity and mortality attributable to pertussis infection occurs in infants who are 3 months and younger (1). Infants do not begin their own vaccine series against pertussis (with the diphtheria and tetanus toxoids and acellular pertussis [DTaP] vaccine) until approximately 2 months of age (the earliest possible vaccination is at 6 weeks of age) (2). This leaves a window of significant vulnerability for newborns, many of whom contract serious pertussis infections from family members and caregivers, especially the mother, or older siblings, or both (3-5). Starting in 2006, the Advisory Committee on Immunization Practices (ACIP) of the Centers for Disease Control and Prevention recommended an approach to combat neonatal pertussis infection referred to as "cocooning" (6). Cocooning is the administration of Tdap to previously unvaccinated family members and caregivers, and women in the immediate postpartum period, in order to provide a protective cocoon of immunity around the newborn. The Advisory Committee on Immunization Practices and ACOG continue to recommend that adolescent and adult family members and caregivers who previously have not received the Tdap vaccine and who have or anticipate having close contact with an infant younger than 12 months should receive a single dose of Tdap to protect against pertussis (7). However, the cocooning approach alone is no longer the recommended approach to preventing pertussis disease in newborns (and mothers) (8).

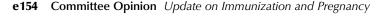
In June 2011, ACIP recommended that pregnant women receive a dose of Tdap if they have not previously received it (7). The Advisory Committee on Immunization Practices continued to reconsider this topic in the face of persistent increases in pertussis disease, including infant deaths (9) in the United States. Issues that were considered included an imperative to minimize the significant burden of disease in vulnerable newborns, the reassuring safety data (10, 11) on use of Tdap in adults, and the evolving immunogenicity data that demonstrate considerable waning of immunity after immunization (12). In 2013, ACIP published its updated recommendation that a dose of Tdap should be administered during each pregnancy, irrespective of prior history of receiving the Tdap vaccine (7). The recommended timing for maternal Tdap vaccination is between 27 weeks and 36 weeks of gestation. To maximize the maternal antibody response and passive antibody transfer and levels in the newborn, vaccination as early as possible in the 27-36-weeks-of-gestation window is recommended. However, the Tdap vaccine may safely be given at any time during pregnancy if needed in the case of wound management, pertussis outbreaks,

or other extenuating circumstances in which the need for protection from infection supercedes the benefit of administering the vaccine during the 27-36-weeks-ofgestation window. Additional data available since 2013 increasingly demonstrate that administration of Tdap during the late second or early third trimester (with at least 2 weeks from the time of vaccination to delivery) is highly effective in protecting against neonatal pertussis (13-16). In addition, even when maternal vaccination is not completely protective, infants with pertussis whose mothers received Tdap during pregnancy had significantly less morbidity, including risk of hospitalization and intensive care unit admission (13). Safety data also continue to be reassuring, including when women receive successive Tdap immunizations over a relatively short time because of short-interval pregnancies. New data demonstrate that immunizing against Tdap early within the 27–36-weeks-of-gestation window maximizes the maternal antibody response and passive antibody transfer to the fetus (17). Therefore, giving the Tdap vaccine as early as possible in the 27–36-weeks-of-gestation window appears to be the best strategy (18, 19). Linking the Tdap vaccination to screening for gestational diabetes will allow this to be implemented easily. For women who are Rh negative, another strategy worth consideration is to administer Tdap vaccination during the same visit as Rho(D) immune globulin administration.

Receipt of Tdap between 27 weeks and 36 weeks of gestation in each pregnancy is critical. For women who have never received a prior dose of Tdap, if Tdap was not administered during pregnancy, it should be administered immediately postpartum in order to reduce the risk of transmission to the newborns (7). A woman who did not receive the Tdap vaccine during her most recent pregnancy, but received it previously as an adolescent, adult, or during a prior pregnancy should not receive Tdap postpartum. Additionally, adolescent and adult family members and planned caregivers who have not received the Tdap vaccine also should receive Tdap at least 2 weeks before planned infant contact, as previously recommended (sustained efforts at cocooning) (6). The American College of Obstetricians and Gynecologists' Immunization and Emerging Infections Expert Work Group and Committee on Obstetric Practice support these recommendations. Pregnant women should be counseled that Tdap vaccination during each pregnancy is safe and important to make sure that each newborn receives the highest possible protection against pertussis at birth. Since protection from previous vaccination is likely to decrease over time, a Tdap vaccination is necessary during every pregnancy to give the best possible protection to the newborn.

Data consistently demonstrate that when a physician recommends and offers a vaccine on site the rate of vaccine acceptance is significantly higher than when physicians either do not recommend, or recommend but do not offer the vaccine (20). The American College of

**OBSTETRICS & GYNECOLOGY** 



Obstetricians and Gynecologists encourages obstetriciangynecologists and other obstetric care providers to strongly recommend and offer Tdap vaccination to all pregnant women between 27 weeks and 36 weeks of gestation in each pregnancy. Additionally, efforts to stock the Tdap vaccine in the obstetrician-gynecologist's or other health care provider's office and administer it as early in the recommended window as possible offers the best chance of vaccine acceptance and neonatal protection. Depending on the size of a practice and services provided, there may not be the means to supply and offer the Tdap vaccine in the office. If the Tdap vaccine cannot be offered in a practice, patients should be referred to another health care provider when possible. For example, pharmacists are well equipped to give immunizations, and the Tdap vaccine is available at most major pharmacies. If patients receive the Tdap vaccine outside of the obstetriciangynecologist's office, it is important for them to provide proper vaccine documentation so a patient's immunization record can be updated. Given the rapid evolution of data surrounding this topic, immunization guidelines are likely to change over time, and ACOG will continue to issue updates accordingly.

### General Considerations Surrounding Immunization During Pregnancy

The American College of Obstetricians and Gynecologists recommends routine assessment of each pregnant woman's immunization status and administration of indicated immunizations. Importantly, evolving data demonstrate maternal and neonatal protection against an increasing number of aggressive newborn pathogens through the use of maternal immunization, suggesting pregnancy is an optimal time to immunize for disease prevention in women and newborns (13-16, 21, 22). There is no evidence of adverse fetal effects from vaccinating pregnant women with an inactivated virus or bacterial vaccines or toxoids, and a growing body of robust data demonstrate safety of such use (11). Concomitant administration of indicated inactivated vaccines during pregnancy (ie, Tdap and influenza) is also acceptable, safe, and may optimize effectiveness of immunization efforts (10). Furthermore, no evidence exists that suggests that any vaccine is associated with an increased risk of autism or adverse effects due to exposure to traces of the mercury-containing preservative thimerosal (23-26). The Tdap vaccines do not contain thimerosal. The benefits of inactivated vaccines outweigh any unproven potential concerns. It is important to remember that live attenuated vaccines (eg, measles-mumps-rubella [MMR], varicella, and live attenuated influenza vaccine) do pose a theoretical risk (although never documented or proved) to the fetus and generally should be avoided during pregnancy. All vaccines administered during pregnancy as well as health care provider-driven discussions about the indications and benefits of immunization during pregnancy should be fully documented in the patient's prenatal record. In addition, if a patient declines vaccination, this refusal should be documented in the patient's prenatal record, and the health care provider is advised to revisit the issue of vaccination at subsequent visits.

## **Special Situations During Pregnancy Ongoing Epidemics**

Pregnant women who live in geographic regions with new outbreaks or epidemics of pertussis should be immunized as soon as feasibly possible for their own protection in accordance with local recommendations for nonpregnant adults. In these acute situations, less emphasis should be given to targeting the proposed optimal gestation window (between 27 weeks and 36 weeks of gestation) given the imperative to protect the woman from locally prevalent disease. Newborn protection will still be garnered from vaccination earlier in the same pregnancy. Importantly, a pregnant woman should not be revaccinated later in the same pregnancy if she received the vaccine in the first or second trimester (7).

Example case: A pregnant woman at 8 weeks of gestation with one kindergarten-aged child at home calls the office and mentions that pertussis has recently been diagnosed in four different children by their pediatricians in her neighborhood. She is not sure what to do and has heard that she is supposed to get a Tdap vaccination in the third trimester. How should you best manage this patient?

Answer: Advise her to come that day and receive the Tdap vaccine in your office. She should be reassured that Tdap vaccination is safe to give at any point in pregnancy and that getting the vaccine now will directly protect her, indirectly protect her fetus, and also will offer some protection for her newborn from pertussis. She will only need to receive the Tdap vaccine once during pregnancy. All other adolescent and adult family members also should be advised to make sure they are up-to-date with their Tdap vaccine to ensure protection for themselves and the newborn.

#### Wound Management

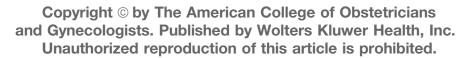
As part of standard wound management care to prevent tetanus, a tetanus toxoid-containing vaccine is recommended in a pregnant woman if 5 years or more have elapsed since her previous tetanus and diphtheria (Td) vaccination. If a Td booster vaccination is indicated in a pregnant woman for acute wound management, the obstetrician–gynecologist or other health care provider should administer the Tdap vaccine, irrespective of gestational age (7). A pregnant woman should not be revaccinated with Tdap in the same pregnancy if she received the vaccine in the first or second trimester.

Example case: An emergency department (ED) physician calls you about a patient, gravida 4, para 3, at 13 weeks of gestation who is being seen after accidentally stepping on a rusty nail. The patient cannot remember when she last received a tetanus booster and the ED physician is confused about when to administer the indicated

VOL. 130, NO. 3, SEPTEMBER 2017

**Committee Opinion** Update on Immunization and Pregnancy

e155





tetanus booster because the Centers for Disease Control and Prevention guidelines recommend the administration of Tdap between 27 weeks and 36 weeks of gestation. How should you advise the ED physician?

Answer: The ED physician should be advised that the appropriate acute wound management strategy for the patient is to receive a dose of Tdap now. This vaccine replaces the solitary tetanus booster vaccine, and administering it now as part of acute wound management is the most important factor. The patient should be told that getting Tdap now will preclude her getting it again between 27 weeks and 36 weeks of gestation in this pregnancy. She and her fetus will still receive pertussis prevention benefits from receipt at 13 weeks of gestation.

### Indicated Tetanus and Diphtheria Booster Vaccination

If a Td booster vaccination is indicated during pregnancy (ie, more than 10 years since the previous Td vaccination) then obstetrician–gynecologists and other health care providers should administer the Tdap vaccine during pregnancy within the 27–36-weeks-of-gestation window (7). This recommendation is because of the nonurgent nature of this indication and the desire for maternal immunity. It also will maximize antibody transfer to the newborn.

#### **Unknown or Incomplete Tetanus Vaccination**

To ensure protection against maternal and neonatal tetanus, pregnant women who have never been vaccinated against tetanus should begin the three-vaccination series, containing tetanus and reduced diphtheria toxoids, during pregnancy. The recommended schedule for this vaccine series is at 0 weeks, 4 weeks, and 6–12 months. The Tdap vaccine should replace one dose of Td, preferably given between 27 weeks and 36 weeks of gestation (7).

### Vaccination of Adolescents and Adults in Contact With Infants

The Advisory Committee on Immunization Practices recommends that all adolescents and adults who have or who anticipate having close contact with an infant younger than 12 months (eg, siblings, parents, grandparents, child care providers, and health care providers) who previously have not received the Tdap vaccine should receive a single dose of Tdap to protect against pertussis and reduce the likelihood of transmission (7). Ideally, these adolescents and adults should receive the Tdap vaccine at least 2 weeks before they have close contact with the infant (6).

#### **For More Information**

The American College of Obstetricians and Gynecologists has identified additional resources on topics related to this document that may be helpful for ob-gyns, other health care providers, and patients. You may view these resources at: www.acog.org/More-Info/Tdap.

These resources are for information only and are not meant to be comprehensive. Referral to these resources does not imply the American College of Obstetricians and Gynecologists' endorsement of the organization, the organization's website, or the content of the resource. The resources may change without notice.

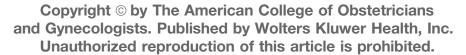
#### References

- Van Rie A, Wendelboe AM, Englund JA. Role of maternal pertussis antibodies in infants. Pediatr Infect Dis J 2005;24:S62–5.
- Robinson CL, Romero JR, Kempe A, Pellegrini C. Advisory Committee on Immunization Practices recommended immunization schedule for children and adolescents aged 18 years or younger—United States, 2017. Advisory Committee on Immunization Practices (ACIP) Child/ Adolescent Immunization Work Group. MMWR Morb Mortal Wkly Rep 2017;66:134–5.
- 3. Bisgard KM, Pascual FB, Ehresmann KR, Miller CA, Cianfrini C, Jennings CE, et al. Infant pertussis: who was the source? Pediatr Infect Dis J 2004;23:985–9. ←
- 4. Skoff TH, Kenyon C, Cocoros N, Liko J, Miller L, Kudish K, et al. Sources of infant pertussis infection in the United States. Pediatrics 2015;136:635–41. ←
- 5. Wiley KE, Zuo Y, Macartney KK, McIntyre PB. Sources of pertussis infection in young infants: a review of key evidence informing targeting of the cocoon strategy. Vaccine 2013;31:618–25. ⇔
- 6. Murphy TV, Slade BA, Broder KR, Kretsinger K, Tiwari T, Joyce PM, et al. Prevention of pertussis, tetanus, and diphtheria among pregnant and postpartum women and their infants: recommendations of the Advisory Committee on Immunization Practices (ACIP). Centers for Disease Control and Prevention (CDC) [published erratum appears in MMWR Morb Mortal Wkly Rep 2008;57:723]. MMWR Recomm Rep 2008;57(RR-4):1–51. ←
- Updated recommendations for use of tetanus toxoid, reduced diphtheria toxoid, and acellular pertussis vaccine (Tdap) in pregnant women—Advisory Committee on Immunization Practices (ACIP), 2012. Centers for Disease Control and Prevention (CDC). MMWR Morb Mortal Wkly Rep 2013;62:131-5.
- 8. Blain AE, Lewis M, Banerjee E, Kudish K, Liko J, McGuire S, et al. An assessment of the cocooning strategy for preventing infant pertussis—United States, 2011. Clin Infect Dis 2016;63:S221-6. 

  □ States Stat
- Centers for Disease Control and Prevention. Pertussis outbreak trends. Available at: https://www.cdc.gov/pertussis/outbreaks/trends.html. Retrieved February 6, 2017.
- 10. Sukumaran L, McCarthy NL, Kharbanda EO, Weintraub ES, Vazquez-Benitez G, McNeil MM, et al. Safety of tetanus toxoid, reduced diphtheria toxoid, and acellular pertussis and influenza vaccinations in pregnancy. Obstet Gynecol 2015;126;1069–74. ←
- 11. McMillan M, Clarke M, Parrella A, Fell DB, Amirthalingam G, Marshall HS. Safety of tetanus, diphtheria, and pertussis vaccination during pregnancy: a systematic review. Obstet Gynecol 2017;129:560–73. ←

**OBSTETRICS & GYNECOLOGY** 

e156 Committee Opinion Update on Immunization and Pregnancy





- Winter K, Cherry JD, Harriman K. Effectiveness of prenatal tetanus, diphtheria, and acellular pertussis vaccination on pertussis severity in infants. Clin Infect Dis 2017;64:9–14.
- 14. Winter K, Nickell S, Powell M, Harriman K. Effectiveness of prenatal versus postpartum tetanus, diphtheria, and acellular pertussis vaccination in preventing infant pertussis. Clin Infect Dis 2017;64:3–8. ←
- 15. Dabrera G, Amirthalingam G, Andrews N, Campbell H, Ribeiro S, Kara E, et al. A case-control study to estimate the effectiveness of maternal pertussis vaccination in protecting newborn infants in England and Wales, 2012–2013. Clin Infect Dis 2015;60:333–7. ←
- 16. Baxter R, Bartlett J, Fireman B, Lewis E, Klein NP. Effectiveness of vaccination during pregnancy to prevent infant pertussis. Pediatrics 2017;139:e20164091. ←
- 17. Abu Raya B, Srugo I, Kessel A, Peterman M, Bader D, Gonen R, et al. The effect of timing of maternal tetanus, diphtheria, and acellular pertussis (Tdap) immunization during pregnancy on newborn pertussis antibody levels a prospective study. Vaccine 2014;32:5787–93. ←
- Naidu MA, Muljadi R, Davies-Tuck ML, Wallace EM, Giles ML. The optimal gestation for pertussis vaccination during pregnancy: a prospective cohort study. Am J Obstet Gynecol 2016;215:237.e1–e6.
- Kent A, Ladhani SN, Andrews NJ, Matheson M, England A, Miller E, et al. Pertussis antibody concentrations in infants born prematurely to mothers vaccinated in pregnancy. PUNS study group. Pediatrics 2016;138:e20153854.
- 20. Ding H, Black CL, Ball S, Donahue S, Fink RV, Williams WW, et al. Influenza vaccination coverage among pregnant women—United States, 2014–15 influenza season. MMWR Morb Mortal Wkly Rep 2015;64:1000–5. ←

- 21. Zaman K, Roy E, Arifeen SE, Rahman M, Raqib R, Wilson E, et al. Effectiveness of maternal influenza immunization in mothers and infants [published erratum appears in N Engl J Med 2009;360:648]. N Engl J Med 2008;359:1555–64. ⇔
- 22. Vandelaer J, Birmingham M, Gasse F, Kurian M, Shaw C, Garnier S. Tetanus in developing countries: an update on the Maternal and Neonatal Tetanus Elimination Initiative. Vaccine 2003;21:3442−5. ⇔
- 23. Thompson WW, Price C, Goodson B, Shay DK, Benson P, Hinrichsen VL, et al. Early thimerosal exposure and neuropsychological outcomes at 7 to 10 years. Vaccine Safety Datalink Team. N Engl J Med 2007;357:1281–92. ←
- 24. Centers for Disease Control and Prevention. Thimerosal in vaccines. Available at: https://www.cdc.gov/vaccinesafety/concerns/thimerosal. Retrieved February 6, 2017. ←
- 25. U.S. Food and Drug Administration. Thimerosal in vaccines. Available at: http://www.fda.gov/BiologicsBloodVaccines/ SafetyAvailability/VaccineSafety/UCM09622. Retrieved February 6, 2017.
- 26. Joint statement of the American Academy of Pediatrics (AAP) and the United States Public Health Service (USPHS). Pediatrics 1999;104:568–9. ←

Copyright September 2017 by the American College of Obstetricians and Gynecologists. All rights reserved. No part of this publication may be reproduced, stored in a retrieval system, posted on the Internet, or transmitted, in any form or by any means, electronic, mechanical, photocopying, recording, or otherwise, without prior written permission from the publisher.

Requests for authorization to make photocopies should be directed to Copyright Clearance Center, 222 Rosewood Drive, Danvers, MA 01923, (978) 750-8400.

### The American College of Obstetricians and Gynecologists 409 12th Street, SW, PO Box 96920, Washington, DC 20090-6920

Update on immunization and pregnancy: tetanus, diphtheria, and pertussis vaccination. Committee Opinion No. 718. American College of Obstetricians and Gynecologists. Obstet Gynecol 2017;130:e153–7.

This information is designed as an educational resource to aid clinicians in providing obstetric and gynecologic care, and use of this information is voluntary. This information should not be considered as inclusive of all proper treatments or methods of care or as a statement of the standard of care. It is not intended to substitute for the independent professional judgment of the treating clinician. Variations in practice may be warranted when, in the reasonable judgment of the treating clinician, such course of action is indicated by the condition of the patient, limitations of available resources, or advances in knowledge or technology. The American College of Obstetricians and Gynecologists reviews its publications regularly; however, its publications may not reflect the most recent evidence. Any updates to this document can be found on www.acog.org or by calling the ACOG Resource Center.

While ACOG makes every effort to present accurate and reliable information, this publication is provided "as is" without any warranty of accuracy, reliability, or otherwise, either express or implied. ACOG does not guarantee, warrant, or endorse the products or services of any firm, organization, or person. Neither ACOG nor its officers, directors, members, employees, or agents will be liable for any loss, damage, or claim with respect to any liabilities, including direct, special, indirect, or consequential damages, incurred in connection with this publication or reliance on the information presented.



### Frequently Asked Questions for

# Pregnant Women Concerning Tdap Vaccination



#### What is pertussis?

Pertussis (also called whooping cough) is a highly contagious disease that causes severe coughing and difficulty breathing. People with pertussis may make a "whooping" sound when they try to breathe and gasp for air. Pertussis can affect people of all ages, and can be very serious, even deadly, for babies less than a year old. Babies younger than 3 months have the highest risk of severe disease and of dying from pertussis.

#### What is Tdap?

The tetanus toxoid, reduced diphtheria toxoid, and acellular pertussis (Tdap) vaccine is used to prevent three infections: 1) tetanus, 2) diphtheria, and 3) pertussis.

#### I am pregnant. Should I get a Tdap shot?

Yes. All pregnant women should get a Tdap shot between 27 and 36 weeks of pregnancy. The Tdap shot is a safe and effective way to protect you and your baby from serious illness and complications of pertussis.

#### How does the Tdap shot work?

The shot helps your body make protective antibodies against pertussis. These antibodies are passed to your fetus and protect your baby until he or she begins to get vaccines against pertussis at 2 months of age. Receiving the shot early in the window of 27 to 36 weeks is best because it maximizes the antibodies present at birth and will provide the most protection to your newborn.

#### Is it safe to get the Tdap shot during pregnancy?

Yes. The shot is safe for pregnant women.

#### Can newborns be vaccinated against pertussis?

No. Newborns cannot start their vaccine series against pertussis until they are 2 months of age. This is because the vaccine does not work in the first few weeks of life. This is one reason why newborns are at a high risk of getting pertussis and becoming very ill.

### What else can I do to protect my newborn against pertussis?

Getting your Tdap shot during pregnancy is the most important step in protecting yourself and your baby against pertussis. It also is important that all family members and caregivers are upto-date with their vaccines. Adolescent family members or caregivers should receive the Tdap vaccine at age 11 to 12. If an adult (older than 18) family member or caregiver has never received the Tdap vaccine, he or she should get it at least 2 weeks before having contact with your baby. This makes a safety "cocoon" of vaccinated caregivers around your baby.

### I am breastfeeding my baby. Is it safe to get the Tdap shot?

Yes. The Tdap shot can be given safely to breastfeeding women if they did not get the Tdap shot during pregnancy and have never received the Tdap shot before. There also may be added benefit to your baby if you get the shot while breastfeeding.

### I did not get my Tdap shot during pregnancy. Do I still need to get the vaccine?

If you have never had the Tdap vaccine as an adult, and you do not get the shot during pregnancy, be sure to get the vaccine right after you give birth, before you leave the hospital or birthing center. It will take about 2 weeks for your body to make protective antibodies in response to the vaccine. Once these antibodies are made, you are less likely to give pertussis to your baby. But remember, your newborn still will be at risk of catching pertussis from others. If you received a Tdap shot as an adolescent or adult but did not receive one during your pregnancy, you do not need to receive the vaccination after giving birth.

### I got a Tdap shot during a past pregnancy. Do I need to get the shot again during this pregnancy?

Yes. All pregnant women should get a Tdap shot during each pregnancy between 27 and 36 weeks of pregnancy. Receiving the vaccine as early as possible during these weeks is best.

### I got a Tdap shot early in this pregnancy. Do I need another shot between 27 and 36 weeks?

No. A Tdap shot later in the same pregnancy is not necessary if you received the Tdap shot before the 27<sup>th</sup> week of your current pregnancy.

#### Can I get the Tdap shot and flu shot at the same time?

Yes. You can get these two shots, Tdap and flu, in the same visit. Getting these vaccinations at the same time is safe.

#### What is the difference between DTaP, Tdap, and Td?

Children receive the diphtheria and tetanus toxoids and acellular pertussis (DTaP) vaccine. Adolescents and adults are given the Tdap vaccine as a booster to the vaccines they had as children. Adults receive the tetanus and diphtheria (Td) vaccine every 10 years to protect against tetanus and diphtheria. The Td vaccine does not protect against pertussis.

#### **RESOURCES**

Ask ACOG: Why should I get Tdap during pregnancy? www.acog.org/womens-health/experts-and-stories/ask-acog/ why-should-i-get-tdap-during-pregnancy

Centers for Disease Control and Prevention (CDC) www.cdc.gov/vaccines/vpd/pertussis/index.html

#### Immunization

www.acog.org/topics/immunization

 $Copyright\ February\ 2021\ by\ the\ American\ College\ of\ Obstetricians\ and\ Gynecologists.$ 

This is FF576 in ACOG's Patient Education Fast Facts Series.

This information is designed as an educational aid to patients and sets forth current information and opinions related to women's health. It is not intended as a statement of the standard of care, nor does it comprise all proper treatments or methods of care. It is not a substitute for a treating clinician's independent professional judgment. For ACOG's complete disclaimer, visit <a href="https://www.acog.org/WomensHealth-Disclaimer">www.acog.org/WomensHealth-Disclaimer</a>.

All rights reserved. No part of this publication may be reproduced, stored in a retrieval system, posted on the internet, or transmitted, in any form or by any means, electronic, mechanical, photocopying, recording, or otherwise, without prior written permission from the publisher.